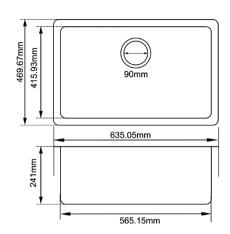


Arete Stone Kitchen Sink

SKU: 6347.KS





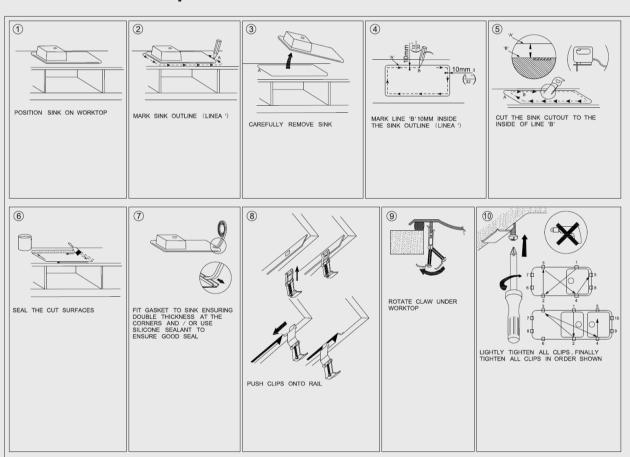
www.aquaperla.com.au

SPECIFICATION

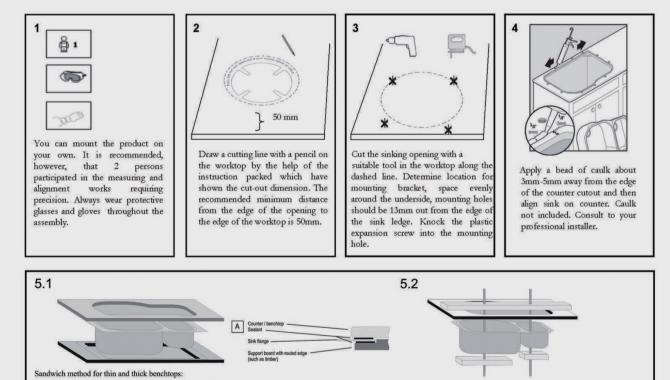
Color Availability: White / Black

Material: 635mmL x 470mmW x 241mmH Dimension: 18.0KG Weight: Package Size: 740*680*380 mm Arete Stone Kitchen Sink Spec.: Installation: **Under Mount Only**

Instructions for Top Mounted Sinks



Instructions for Under Mounted Sinks



4) Install sink and seal between flange of sink and support board. 5) Seal the underside of the bench top and the support board.

6) Fasten the support board to the underside of the bench top using high strength epoxy compound.

1) Cut out the sink hole according to the support board. To make the sink flange sit above the edge of the

2) Route out the edge of the support board slightly with a router, then the edge of the sink will sit flush with the top of the support board. Notch the support board around the location of any clip brackets where applicable.

Bond method for minimum bench thickness of 25mm: Bond the sink flange to the underside of the bench top using high strength epoxy compound.

CLEANING RECOMMENDATIONS

3) Test the support board before sealing into place.

This product should not be cleaned with abrasive materials. Damage caused by any improper treatment is not covered by the product warranty - refer to Warranty Conditions on our website: www.aquaperla.com.au

