
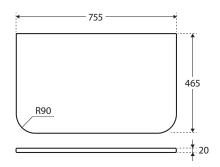
# Curved SOLID SURFACE VANITY TOP 750 MM

- 20 mm thick, 465 mm deep
- Made from velvet-smooth solid surface material (100% silica free)
- Non-porous surface with higher stain resistance than natural stone
- Resistant to heat, chemicals, moisture, chips and cracks
- Hygienic, easy to clean and maintain
- Can easily be repaired if scratched
- Patterns may vary in appearance like natural stone
- Warmer to touch when compared to engineered stone
- Full benchtop only tap hole and basin hole cuts may attract additional charges
- Suitable for use with above counter, semi-inset and undermount basins
- Can be installed with any tap hole position









#### Available in





Snowflake 531-161



532-161

530-161

Moonscape 533-161

### Cleaning & Care


- Wipe with a clean, soft cloth and mild soapy water or nonabrasive bathroom cleaner. Test in an inconspicuous area before cleaning the whole top.
- Avoid placing hot objects, such as hair straighteners, on any surface as these will cause discolouration and marking.
- Spills of hair dye, after-shave lotion, nail polish and remover, aerosol spray and other harsh chemicals should be removed immediately to prevent damage and discolouration. Clean immediately with mild soapy water using a clean, soft cloth.

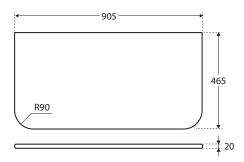
# Curved SOLID SURFACE VANITY TOP 900 MM

- 20 mm thick, 465 mm deep
- Made from velvet-smooth solid surface material (100% silica free)
- Non-porous surface with higher stain resistance than natural stone
- Resistant to heat, chemicals, moisture, chips and cracks
- Hygienic, easy to clean and maintain
- Can easily be repaired if scratched
- Patterns may vary in appearance like natural stone
- Warmer to touch when compared to engineered stone
- Full benchtop only tap hole and basin hole cuts may attract additional charges
- Suitable for use with above counter, semi-inset and undermount basins
- Can be installed with any tap hole position









#### Available in



### Cleaning & Care


- Wipe with a clean, soft cloth and mild soapy water or nonabrasive bathroom cleaner. Test in an inconspicuous area before cleaning the whole top.
- Avoid placing hot objects, such as hair straighteners, on any surface as these will cause discolouration and marking.
- Spills of hair dye, after-shave lotion, nail polish and remover, aerosol spray and other harsh chemicals should be removed immediately to prevent damage and discolouration. Clean immediately with mild soapy water using a clean, soft cloth.

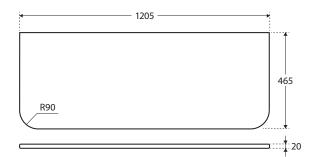
## Curved SOLID SURFACE VANITY TOP 1200 MM

- 20 mm thick, 465 mm deep
- Made from velvet-smooth solid surface material (100% silica free)
- Non-porous surface with higher stain resistance than natural stone
- Resistant to heat, chemicals, moisture, chips and cracks
- Hygienic, easy to clean and maintain
- Can easily be repaired if scratched
- Patterns may vary in appearance like natural stone
- Warmer to touch when compared to engineered stone
- Full benchtop only tap hole and basin hole cuts may attract additional charges
- Suitable for use with above counter, semi-inset and undermount basins
- Can be installed with any tap hole position









#### Available in





Snowflake

531-163



532-163

530-163



Cleaning & Care

- Wipe with a clean, soft cloth and mild soapy water or nonabrasive bathroom cleaner. Test in an inconspicuous area before cleaning the whole top.
- Avoid placing hot objects, such as hair straighteners, on any surface as these will cause discolouration and marking.
- Spills of hair dye, after-shave lotion, nail polish and remover, aerosol spray and other harsh chemicals should be removed immediately to prevent damage and discolouration. Clean immediately with mild soapy water using a clean, soft cloth.

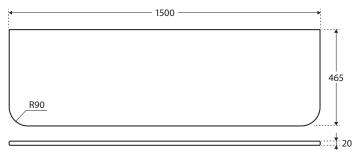
## Curved SOLID SURFACE VANITY TOP 1500 MM

- 20 mm thick, 465 mm deep
- Made from velvet-smooth solid surface material (100% silica free)
- Non-porous surface with higher stain resistance than natural stone
- Resistant to heat, chemicals, moisture, chips and cracks
- Hygienic, easy to clean and maintain
- Can easily be repaired if scratched
- Patterns may vary in appearance like natural stone
- Warmer to touch when compared to engineered stone
- Full benchtop only tap hole and basin hole cuts may attract additional charges
- Suitable for use with above counter, semi-inset and undermount basins
- Can be installed with any tap hole position









#### Available in





Snowflake 530-164 531-164



Moonscape

Cloudburst 532-164 533-164

### Cleaning & Care

- Wipe with a clean, soft cloth and mild soapy water or nonabrasive bathroom cleaner. Test in an inconspicuous area before cleaning the whole top.
- Avoid placing hot objects, such as hair straighteners, on any surface as these will cause discolouration and marking.
- Spills of hair dye, after-shave lotion, nail polish and remover, aerosol spray and other harsh chemicals should be removed immediately to prevent damage and discolouration. Clean immediately with mild soapy water using a clean, soft cloth.