

Rain 3 Function Rail Shower Bracket



85.8 41.4

Dimensions are nominal measurements only.

WELS RATING

SPECIFICATION

3STAR 9L/MIN

WATERMARK LICENSE

WM-060093

TEMPERATURE RATING

MIN 1°C-MAX 75°C

PRESSURE RATING

MIN 150KPa-MAX 500KPa

AVAILABLE FINISH



CHROME NR305CH



MATTE BLACK NR305MB

MAINTENANCE AND CARE

All surfaces should be cleaned with mild liquid detergent or soap and water. Do not use cream cleaners or citrus based cleaning products, as they are abrasive. Use of unsuitable cleaning agents may damage the surface. Any damage caused in this way will not be covered by warranty

PACKING INCLUDES

- 1x hand shower (built-in check valve)
- 1x 1.5m hose
- 1x bracket









Installation Instruction

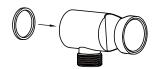
Important

All products must be installed by licensed plumbers.

All pipework must be thoroughly flushed prior to installation, as foreign materials may block the flow regulating device and reduce the flow of water.

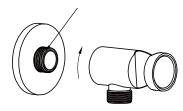


1. Apply thread sealant or teflon tape on the outlet thread.

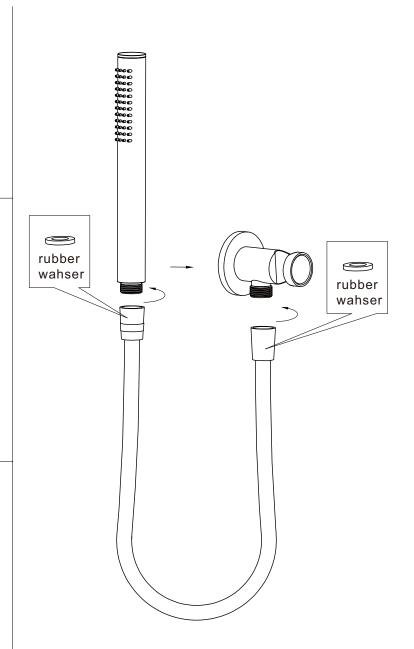


2. Put washer into bracket body.

Apply thread sealant or teflon tape



3. Pull back plate onto the outlet, and screw shower bracket body onto outlet.



4. Connect bracket and hand shower with hose. TEST & CHECK FOR LEAKS.