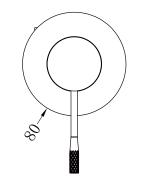
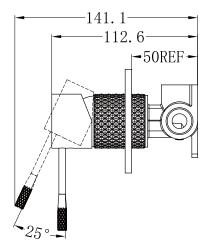
# Nero

### **Opal Shower Mixer**











#### **SPECIFICATION**

PRODUCT CODE	YSW2519-09
WELS RATING	N/A
WATERMARK LICENSE	WM-060073
TEMPERATURE RATING	<b>Min 1</b> °C <b>- Max 75</b> °C
PERSSURE RATING	Min 150KPa-Max 500Kpa

#### AVAILABLE FINISH



GRAPHITE NR251909GR

NR251909BZ



**BRUSHED NICKEL** NR251909BN

**BRUSHED GOLD** NR251909BG

#### MAINTENANCE AND CARE

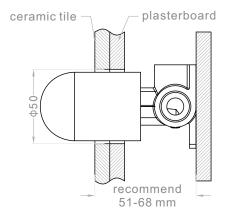
All surfaces should be cleaned with mild liquid detergent or soap and water. Do not use cream cleaners or citrus based cleaning products, as they are abrasive. Use of unsuitable cleaning agents may damage the surface. Any damage caused in this way will not be covered by warranty

#### PACKING INCLUDES

- -1x mixer body
- -1x handle
- -1x plate
- -1x accessories pouch

# Nero

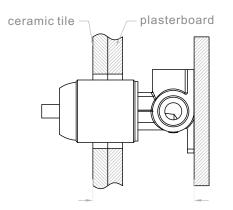
### Installation Instruction



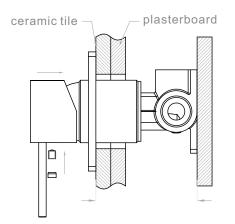
1. Fix body on noggin and ensure installation depth is 51-68mm from noggin to ceramic tile.

 $\ensuremath{\text{2.Connect}}$  cold water hose and hot water hose and test for leakage.

3.Install plasterboard and ceramic tile after drilling a  $\phi 50$  hole according to above picture.



4. Remove the plastic sleeve of body.



5.Install plate and handle.