

DOLCE WALL MIXER

200

120

SPECIFICATION

PRODUCT CODE YSW2508-07B

WELS RATING 5 STAR 6L/MIN

WATERMARK LICENSE WM-060073

TEMPERATURE RATING MIN 1°C-MAX 75°C

PRESSURE RATING MIN 150KPa-MAX 500KPa

FINISH



CHROME

NR250807bCH



MATTE BLACK

NR250807bMB



BRUSHED NICKEL

NR250807bBN

MAINTENANCE AND CARE

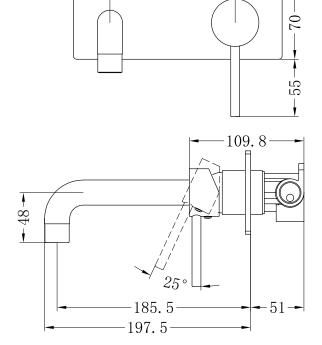
All surfaces should be cleaned with mild liquid detergent or soap and water.

Do not use cream cleaners or citrus based cleaning products, as they are abrasive.

Use of unsuitable cleaning agents may damage the surface. Any damage caused in this way will not be covered by warranty

PACKING INCLUDES

- 1x mixer body
- 1x handle
- 1x spout
- 1x plate
- 1x installation kit



Dimensions are nominal measurements only.

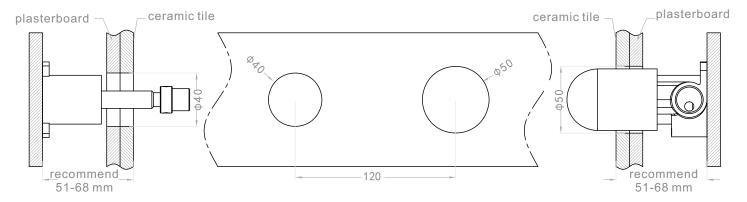




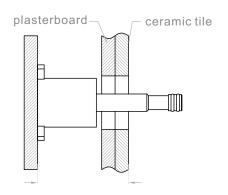


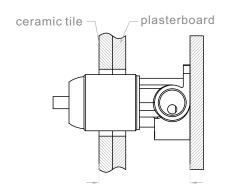


Installation Instruction

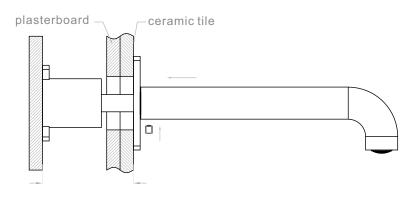


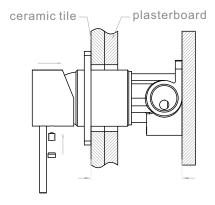
- 1. Fix body on noggin and ensure installation depth is 51-68mm from noggin to ceramic tile.
- 2. Connect cold water hose and hot water hose and conduct water pressure test for leakage.
- 3.Install plasterboard and ceramic tile after drilling a φ 50 and a φ 40 hole according to above picture.





4. Remove the plastic sleeve, grub screw and water testing plug.





5. Install washer, plate, spout and handle.