

## Mecca Wall Basin Mixer

# hot cold

### **SPECIFICATION**

PRODUCT CODE YSW2219-07C

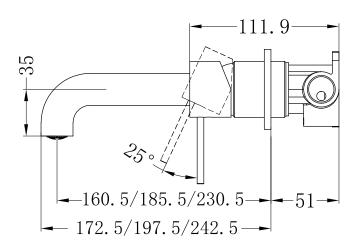
WELS RATING 5 STAR 6L/MIN

WATERMARK LICENSE WM-060073

TEMPERATURE RATING MIN 1°C-MAX 75°C

PRESSURE RATING MIN 150KPa-MAX 500KPa

# 120



Dimensions are nominal measurements only.







### **FINISH**



### MAINTENANCE AND CARE

All surfaces should be cleaned with mild liquid detergent or soap and water.

Do not use cream cleaners or citrus based cleaning products, as they are abrasive.

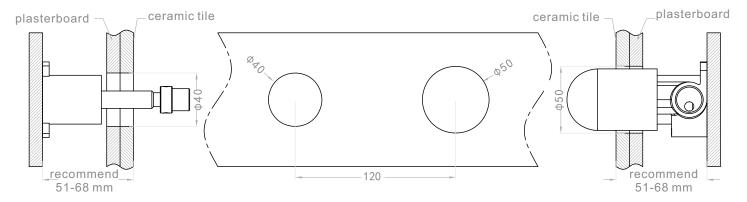
Use of unsuitable cleaning agents may damage the surface. Any damage caused in this way will not be covered by warranty

### PACKING INCLUDES

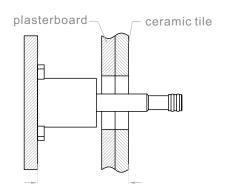
- 1x mixer body
- 1x handle
- 1x spout
- 2x plate
- 1x accessories pouch

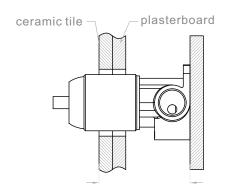


# **Installation Instruction**

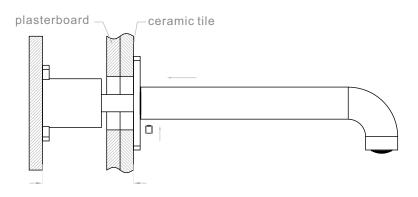


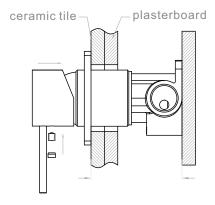
- 1. Fix body on noggin and ensure installation depth is 51-68mm from noggin to ceramic tile.
- 2. Connect cold water hose and hot water hose and conduct water pressure test for leakage.
- 3.Install plasterboard and ceramic tile after drilling a  $\varphi$ 50 and a  $\varphi$ 40 hole according to above picture.





4. Remove the plastic sleeve, grub screw and water testing plug.





5. Install washer, plate, spout and handle.