MB04-R2 BASIN MIXER

meir.®

HANDLE VARIANTS



Paddle: MB04PD-R2

Pinless: MB04PN-R2

SPECIFICATIONS



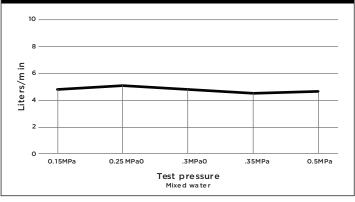
FEATURES

- Refer to the Meir website for warranty terms & conditions.
- Flow rate 5L p/m
- European ceramic cartridge
- Solid brass construction
- Box weight 1.9 KG

CARE

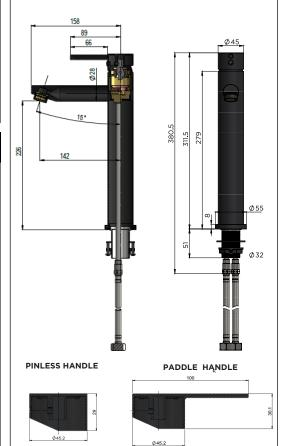
- Do not install tapware using any form of acetone silicones.
- Do not apply physical items (such as tools)directlytoproduct.
- Never use house-hold or commercial detergents, citrus based cleaners, or abrasive cleaners.
- Clean using a mild washing soap solution rinsed, and dry with a soft cloth.
- Check for any product defects before installation.
- Refer to the installation manual for correct installation.

FLOW RATE GRAPH



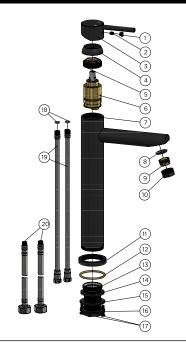
CREDENTIALS

- WaterMark AS/NZS 3718:2005
- 5-star WELS rated
- 5 litres p/minute
- WELS registration No: T16781





EXPLODED VIEW



- 1. Decor knob
- 2. Screw
- 3. Han
- 4. Decor cover
- 5. Nut
- 6 D35 cartridge
- 7 Welding body
- 8. Flat washer
- 9. Aerator
- 10. Aerator shell 11. Base
- 12. O-ring
- 17 Thread
- 13. Thread tube
 14. Flat washer
- 15. Washer
- 16. Mount nut
- 17. Bolt
- 18. O-ring
- 19. Connecting tube
- 20. Inlet hosedle